# Cancer in **Menominee County**

Choose a county:
Menominee



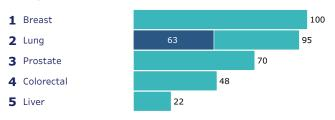
County population (2021): State: 5.9 million 4.318 Percent rural: 100% 30% 10.0% Poverty rate: 22.6% Percent Hispanic: 8.1% 7.2% Percent Black: 0.4% 6.3% Percent Asian: 0.1% 2.8% Percent American Indian: 83.8% 0.8% Percent Non-Hispanic white: 11.2% 83.3%

#### 5 most common cancers in Menominee County

#### Deaths / Cases per year



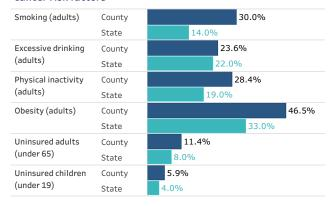
### Deaths / Cases per 100,000 residents per year (age-adjusted)



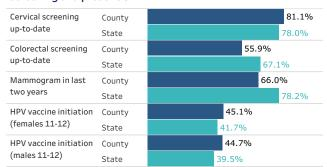
2015-2019 annual averages for cases, 2016-2020 for deaths. Missing value indicates insufficient data.

## What affects cancer outcomes in Menominee County?

#### Cancer risk factors

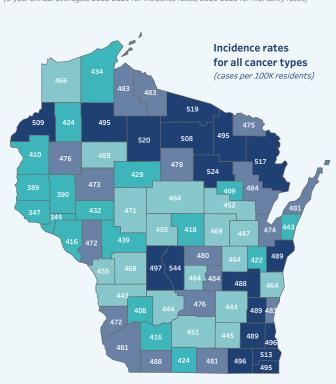


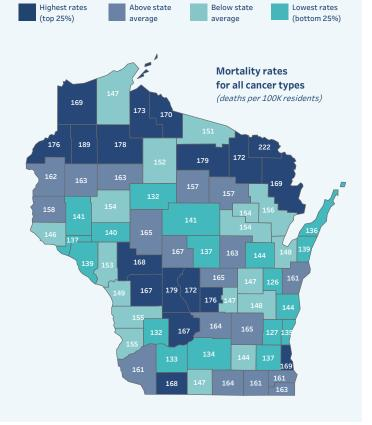
### Screening and prevention



# How counties compare on cancer rates

(5-year annual averages; 2015-2019 for incidence rates, 2016-2020 for mortality rates)





# Cancer data profile for **Menominee County**

Cancer statistics	New cancer diagnoses per year Cancer incidence rate (diagnoses per 100K residents) Cancer deaths per year Cancer death rate (deaths per 100K residents) Lung cancer incidence rate (per 100K residents)	Menominee	State 34,174 471 11,487 153 58.6	Wisconsin Cancer Reporting System, 2015-2019 annual average Wisconsin Cancer Reporting System, 2015-2019 annual average Wisconsin Cancer Reporting System, 2016-2020 annual average Wisconsin Cancer Reporting System, 2016-2020 annual average Wisconsin Cancer Reporting System, 2015-2019 annual average
	Breast cancer incidence rate (per 100K women)	100.0	135.1	Wisconsin Cancer Reporting System, 2015-2019 annual average
	Prostate cancer incidence rate (per 100K men)	69.9	118.3	Wisconsin Cancer Reporting System, 2015-2019 annual average
	Colorectal cancer incidence rate (per 100K residents)	48.1	36.3	Wisconsin Cancer Reporting System, 2015-2019 annual average
	HPV-related cancer incidence rate (per 100K residents)		11.4	U.S. Cancer Statistics, 2013-17 annual average, age-adjusted
	Lung cancer death rate (per 100K residents)	63.3	35.6	Wisconsin Cancer Reporting System, 2016-2020 annual average
	Breast cancer death rate (per 100K women)		18.4	Wisconsin Cancer Reporting System, 2016-2020 annual average
	Prostate cancer death rate (per 100K men)		20.8	Wisconsin Cancer Reporting System, 2016-2020 annual average
	Colorectal cancer death rate (per 100K residents)		12.1	Wisconsin Cancer Reporting System, 2016-2020 annual average
Behaviors &	Adult smoking rate	30.0%	15.4%	2019 Behavioral Risk Factor Surveillance System, CDC
health care	Adult excessive drinking rate	23.6%	23.6%	2019 Behavioral Risk Factor Surveillance System, CDC
	Adult abosity rate	28.4% 46.5%	23.2% 34.2%	2018 U.S. Diabetes Surveillance System
	Adult obesity rate			2018 U.S. Diabetes Surveillance System
	Population per Primary Care Physician	1,520	1,240	County Health Rankings, 2023
	Mammogram in past two years (age 50-74)	66.0%	78.0%	U.S. Cancer Statistics, BRFSS 2020
	Cervical cancer screening up-to-date (age 21-64)	81.1%	67.1%	U.S. Cancer Statistics, BRFSS 2020
	Colorectal cancer screening up-to-date (age 50-75)	55.9%	78.2%	U.S. Cancer Statistics, BRFSS 2020
	HPV vaccine initiation (males 11-12)	44.7%	39.5%	Wisconsin Immunization Registry, 2021
	HPV vaccine initiation (females 11-12)	45.0%	41.7%	Wisconsin Immunization Registry, 2021
	HPV vaccine initiation (males 13-17)	75.7%	62.5%	Wisconsin Immunization Registry, 2021
	HPV vaccine initiation (females 13-17)	72.9%	64.8%	Wisconsin Immunization Registry, 2021
Population demographics	Population	4,318	5,895,908	U.S. Census American Community Survey 5-Year Estimates, 2021
	High school graduation rate	95%	93%	County Health Rankings 2023
	Age 65+ percentage	13%	18%	U.S. Census American Community Survey 5-Year Estimates, 2021
	Rural percentage	100%	30%	Census of Population and Housing: Wisconsin, 2010
	Hispanic percentage	8.1%	7.2%	U.S. Census American Community Survey 5-Year Estimates, 2021
	Black percentage	0.4%	6.3%	U.S. Census American Community Survey 5-Year Estimates, 2021
	Asian percentage	0.1% 83.8%	2.8% 0.8%	U.S. Census American Community Survey 5-Year Estimates, 2021
	American Indian percentage Non-Hispanic white percentage	11.2%	83.3%	U.S. Census American Community Survey 5-Year Estimates, 2021 U.S. Census American Community Survey 5-Year Estimates, 2021
		440.076	407.450	
Social & economic	Median household income	\$42,976	\$67,150	U.S. Census Small Area Income and Poverty Estimates, 2020
factors	Children in poverty	41.2%	13.6%	U.S. Census Small Area Income and Poverty Estimates, 2021
	Food insecurity rate (adults)	20.0%	7.2%	Feeding America's Map of Meal Gap, 2020 County Health Rankings 2023
	Households without broadband internet Poverty rate	17.0% 22.6%	14.0% 10.0%	U.S. Census Small Area Income and Poverty Estimates, 2020
	Unemployment rate	8.6%	3.8%	Bureau of Labor Statistics, 2021
	Uninsured adult rate (under 65) Uninsured youth rate (under 19)	11.4% 5.9%	7.8% 4.4%	Small Area Health Insurance Estimates, 2020 Small Area Health Insurance Estimates, 2020
	Within 1/2 mile distance of parks	1.0%	81.8%	Wisconsin Environmental Public Health Tracking Program, 2020
	Alcohol outlet density (per 500 residents)	0.79	1.45	Wisconsin Environmental Public Health Tracking Program, 2020-2021
	Radon (pre-mitigation mean in tested buildings)	8.8 (<10 cases)	5.2	Environmental Public Health Tracking Network, 2014

